MINISTRY OF EDUCATION, HERITAGE & ARTS <u>YEAR 8 VISUAL ARTS</u> <u>DRAWING WORKSHEETS</u>

ACTIVITY 2

Mini Leaning Outcome

Use the principles of art to complete artwork that displays creativity and originality based on a theme.

<u>Topic</u>: Drawing <u>Sub Topic</u>: Still Life Drawing.

A still life drawing is a drawing or painting that focuses on still objects. The subject matter is lifeless and never moves, typically with a focus on household objects, flowers and so on... as long as the subject remains lifeless. In addition, a simple arrangement of pen, books, pencil and other stationaries creates a still life piece or setup.

Redraw the still life diagram as per the themes provided below.

Instructions

- 1. Use A4 size paper, drawing book or any other exercise book that is available to you.
- 2. You can use any medium to draw and colour.

NOTE:

- **1.** The child should not demand their parents/guardians to purchase any drawing materials during this trying time.
- 2. Use the materials and resources that are readily to you.






Image: pinterest.com/pin/3237030968039167/





<u>Image</u>: redbubble.com/es/i/lamina-fotografica/Dibujo-de-bodegones-con-art%C3%ADculos-de-cocina-de-oanaunciuleanu/26955631.6Q0TX



 $\label{eq:pinterest.com/antonelabazhdari/&h=264&w=151&tbnid=QgNp0GtXHZJcFM&tbnh=264&tbnw=151&usg=AI4_kQ2PeiwSsMJsHVbJwDRmWVS0PJXwQ&vet=1&docid=Y0p_McXKhHxczM&itg=1&hl=en-FJ$

